







Whether being used to highlight architectural elements, to accent specific features of an environment, or for use as task lighting, ELEMENT Merge recessed track allows spot heads or pendants to be added directly into the recessed channel at any point along its concealed low-voltage bus system. ELEMENT Merge recessed track can make 90° turns in the same plane or perpendicular transitions from ceiling to wall for enhanced architectural interest. All ELEMENT Merge recessed track components feature a beveled aperture to integrate seamlessly with architecture for sleek ceiling to fixture transitions. Available in 2', 4', 6' and 8' lengths (with a number of connector options) for flangeless installation.

#### **Key Features:**


- Two spot head options: Merge Gimbal and Merge Drop-down
- Twist-and-lock design allows LED adjustable spot heads to be placed anywhere along the bus channel
- Low profile design for use in 2x6 construction
- Continuous linear runs require a start unit, intermediate fixtures and end unit
- Optional 90° horizontal turns (same plane) or 90° ceiling-to-wall
- FreeJack connector allows the use of any Tech Lighting low-voltage head or pendant

#### **SPECIFICATIONS**

| VOLTAGE            | 120V or 277V (Concealed 10 gauge, low-voltage<br>bus bar, order 12-volt remote transformer<br>sold separately)                                |
|--------------------|---|
| CEILING APERTURE   | 3" beveled  |
| CEILING APPEARANCE | Flangeless, includes plaster plate, including mitered ends as needed  |
| TRANSITIONS        | Optional 90° horizontal turns (same plane) or 90° ceiling-to-wall transitions   |
| HOUSING            | IC Airtight available in 2', 4', 6' and 8'. IC suitable up to R60 spray foam insulation (Consult Quotes Department for Chicago Plenum option) |
| GENERAL LISTING    | ETL   |
| CONSTRUCTION       | Housing: 20 gauge sheet metal<br>Extrusion: Aluminum  |
| HARDWARE           | Steel   |
| FINISH             | White Powder Coat   |
| WARRANTY*          | 1 Year*   |

<sup>\*</sup>Visit ELEMENT-lighting.com for specific warranty limitations and details.

Notes: Typical max run length is 40' for the low-voltage bus which can be powered from both sides for a total of 80'; system wattage will impact max run length



MERGE shown flangeless

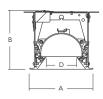




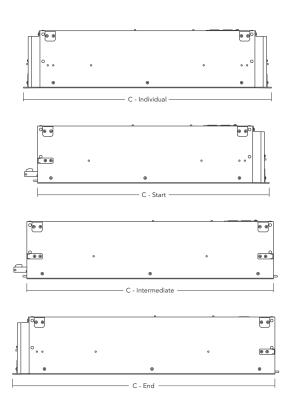




## HOUSING



D=3.0"



# DIMENSIONS

|                 | FLANGELESS |      |       |
|-----------------|------------|------|-------|
|                 | Α          | В    | C     |
| 2' INDIVIDUAL   | 6.32       | 5.64 | 24.30 |
| 2' START        | 6.32       | 5.64 | 22.65 |
| 2' INTERMEDIATE | 6.32       | 5.64 | 24.00 |
| 2' END          | 6.32       | 5.64 | 25.65 |
| 4' INDIVIDUAL   | 6.32       | 5.64 | 48.30 |
| 4' START        | 6.32       | 5.64 | 46.65 |
| 4' INTERMEDIATE | 6.32       | 5.64 | 48.00 |
| 4' END          | 6.32       | 5.64 | 49.65 |
| 6' INDIVIDUAL   | 6.32       | 5.64 | 72.30 |
| 6' START        | 6.32       | 5.64 | 70.65 |
| 6' INTERMEDIATE | 6.32       | 5.64 | 72.00 |
| 6' END          | 6.32       | 5.64 | 73.65 |
| 8' INDIVIDUAL   | 6.32       | 5.64 | 96.30 |
| 8' START        | 6.32       | 5.64 | 94.65 |
| 8' INTERMEDIATE | 6.32       | 5.64 | 96.00 |
| 8' END          | 6.32       | 5.64 | 97.65 |

All dimensions given in inches.



### **GRIDS**

#### **LINEAR CHANNELS**

| SYSTEM |   | OMINAL<br>NGTH               | TY               | PE   | О | UTPUT                       |    | LING<br>PEARANCE    | FIN | IISH        |
|--------|---|------------------------------|------------------|--|---|-----------------------------|----|---------------------|-----|-------------|
| RLS3   | 4 | 2 FT<br>4 FT<br>6 FT<br>8 FT | S<br>M<br>E<br>I | START<br>INTERMEDIATE<br>END<br>INDIVIDUAL | 0 | NO INDIRECT - 12V BUS ONLY* | RL | RECESSED FLANGELESS | W   | MATTE WHITE |
| RLS3   |   |                              |                  |  |   | 0                           |    | RL                  |     | W           |

<sup>\*</sup>TRANSFORMER REQUIRED TO ENERGIZE THE LOW-VOLTAGE BUS.

TRANSFORMERS\*
(REQUIRED, ORDERED SEPARATELY)

| ITEM           | DESCRIPTION            | DIMMING  |
|----------------|------------------------|----------|
| 700AT060EL     | ELECTRONIC, 60W, 120V  | ELV      |
| 700AT152EL     | ELECTRONIC, 150W, 120V | ELV      |
| 700AT152ELD010 | ELECTRONIC, 150W, 120V | 0-10V    |
| 700AT150T      | MAGNETIC, 150W, 120V   | MAGNETIC |
| 700AT150T277   | MAGNETIC, 150W, 277V   | MAGNETIC |
| 700AT302EL     | ELECTRONIC, 300W, 120V | ELV      |
| 700AT300T      | MAGNETIC, 300W, 120V   | MAGNETIC |
| 700AT300T277   | MAGNETIC, 300W, 277V   | MAGNETIC |

DO NOT LOAD TRANSFORMER ABOVE 70%OF RATED LOAD DUE TO IN-RUSH CURRENT. \*CONSULT SPEC SHEETS FOR DIMENSIONS.

## PROJECT INFO

| FIXTURE TYPE & QUANTITY | JOB NAME & INFO | NOTES |
|-------------------------|-----------------|-------|
|                         |                 |       |



GENERATION BRANDS 7400 Linder Avenue, Skokie, Illinois 60077 T 847.410.4400 F 847.410.4500